

# **EXTRAORDINARY STYLE**IS NOW WITHIN SIGHT

Make a welcoming statement in your home with the warmth and evolutionary style of the Marquis Collection. From classic and clean to modern and sleek, you'll love the endless possibilities you can create!

Crafted entirely in Canada, each Marquis fireplace is built to the highest standards and made to last.



# **CONTENTS**

| FIREPLACES  | 5                         | MULTI-SIDED                                   | 61                   | STYLING  | 97               |
|---|---------------------------|---|----------------------|--|------------------|
| Bentley<br>Serene<br>Skyline<br>Solace<br>Solara II | 6<br>18<br>24<br>28<br>32 | FIREPLACES Atrium Bentley ST Enclave Infinite | 62<br>66<br>72<br>84 | OPTIONS Flame Gallery Accessories Gallery Wall Surrounds | 98<br>100<br>102 |
| Fireplace Viewing<br>Area Dimensions                | 36                        | Multi-sided Viewing<br>Area Dimensions        | 88                   | WARRANTY   | 103              |
| FREE STANDING STOVES                                | 37                        | OUTDOOR<br>LIVING                             | 89                   |  |                  |
| Sentinel<br>Titan<br>Vantage                        | 38<br>40<br>42            | Aurora<br>Bola                                | 90<br>92             |  |                  |
| Stove Viewing Area Dimensions                       | 46                        | Outdoor Viewing<br>Area Dimensions            | 96                   |  |                  |
| INSERTS   | 47                        |   |                      |  |                  |
| Capella 26<br>Capri 24/34/44                        | 48<br>52                  |   |                      |  |                  |
| Insert Viewing Area Dimensions                      | 60                        |   |                      |  |                  |

# **FIREPLACES**



## **BENTLEY**

**ZERO CLEARANCE DIRECT VENT GAS FIREPLACE** 

#### BOTTOM LEFT

**BENTLEY 34 (ZCV34NE2)**MQSTONE Decorative Stones
ZCV34PL Liner (Porcelain Reflective)

# BRING THE **BIG VIEW INDOORS.**

With an expansive glass viewing area and clever designer options for customizing the look to suit your personal style, the **BENTLEY** is generating some serious attention.


Available in a range of sizes and styles, you can choose from our mid efficient rated fireplace for ambiance and taking the chill out of the room, or higher efficient version for additional warmth.

Customize the look with your choice of surround, brick liner, oak, birch, or driftwood log sets, ember glass in five color options, cannonballs or rocks.

With so much style and attention to detail, it's no wonder people are focused on the view indoors!



View the full Bentley brochure here.







BENTLEY 34 (ZCV34NE2)
MQLOGF34OAK Log Set (Split Oak)
ZCV34RLH Liner (Herringbone Brick)



BENTLEY 34 (ZCV34NE2) MQLOGF34BW Log Set (Birchwood) ZCV34RLT Liner (Traditional Brick)



BENTLEY 34 (ZCV34NE2) MQG5B Glass Media (Black) ZCV34PL Liner (Porcelain Reflective)



**BENTLEY 34 (ZCV34NE2)**MQRBD3 Log Set (Driftwood)
ZCV34PL Liner (Porcelain Reflective)

BENTLEY 39 (ZCV39NHE2)
MQLOGF9 Log Set (Split Oak)
ZCV39RLH Liner (Traditional Herringbone Brick)
MQ39DD2BL Designer Door (Series 2)



BENTLEY 39 (ZCV39NHE)
M039D Log Set (Driftwood)
M0STONE Decorative Stones
VLBIT6 Log Bits (Small)
ZCV39PL Liner (Porcelain Reflective)
ZCV39S1PFBL Surround (Picture Frame 4")











BENTLEY 39 (ZCV39NE)
MQLOGF9 Log Set (Split Oak)
ZCV39RLS Liner (Stacked Brick)
MQ39DD2BL Designer Door (Series 2)



BENTLEY 39 (ZCV39NE)
MQLOGF9 Log Set (Split Oak)
ZCV39RLT Liner (Traditional Brick)
MQ39DD3BL Designer Door (Series 3)



BENTLEY 39 (ZCV39NE) LOGF3 Log Set (Split Oak) ZCV39RLH Liner (Herringbone Brick) MQ39DD1BL Designer Door (Series 1)

BENTLEY 42 (ZCV42NE2) MQ42D Log Set (Driftwood) ZCV42GT Glass Tray ZCV42PL Liner (Porcelain Reflective) ZCV42S1BL Surround (Hearth Mount 4")





BENTLEY 39 (ZCV39NE) ZCV39GT Glass Tray MQSTONE Decorative Stones ZCV39PL Liner (Porcelain Reflective)



**BENTLEY 42 (ZCV42NE)**MQLOGF39BW Log Set (Birchwood)
ZCV42PL Liner (Porcelain Reflective)



BENTLEY 39 (ZCV39NE)
ZCV39GT Glass Tray
MQROCK3 Contemporary Rocks (Multi-Colored)
ZCV39PL Liner (Porcelain Reflective)

## GO BIG.

When the view is this big, it must be the **BENTLEY 48**. This big brother of the popular Bentley is getting some serious attention and lots of second looks from home owners wanting to enjoy a statement fireplace.

An expansive glass viewing area and beautiful designer options allow you to customize the look to your own style. Take the chill out of the room with this heater-rated fireplace, and bask in some serious warmth.

Wow – we made you look, didn't we?



View the full Bentley 48 brochure here.



**BENTLEY 48 (MQZCV48NE2)** MQLOGF48B Log Set (Burnt Oak) ZCV48RLH Liner (Herringbone Brick)



BENTLEY 48 (MOZCV48NE2) MOLOGF39BW Log Set (Birchwood) MQBBITS Log Bits (Birchwood) ZCV48RLS Liner (Stacked Brick)







BENTLEY 48 (MQZCV48NE2) MQZCV48GT Glass Tray MQG5C Glass Media (Bronze) ZCV48PL Liner (Porcelain Reflective)



BENTLEY 48 (MOZCV48NE2) MOLOGF48 Log Set (Oak) ZCV48RLS Liner (Stacked Brick) MO48DD3BL Designer Arch Door (Series 3)

#### **LOG SETS**



MQRBD3 – Driftwood BENTLEY 34



MQRBRW – Birchwood BENTLEY 34



MQLOGF340AK – Oak BENTLEY 34



MQLOGF34BW – Birchwood BENTLEY 34



MQLOGF453 – Driftwood BENTLEY 34



LOGC44 – Burnt Oak BENTLEY 34



MQLOGF9 — Split Oak BENTLEY 39 / 42



LOGF3 – Split Oak BENTLEY 39 / 42



MQ39D – Driftwood\* BENTLEY 39 / 42



MQLOGF39BW – Birchwood BENTLEY 39 / 42 / 48



MQ42D - Driftwood\* BENTLEY 39 / 42



MQLOGF48D – Driftwood\*
BENTLEY 48



MQLOGF48 – Split Oak BENTLEY 48



MQLOGF48B – Burnt Oak BENTLEY 48

\*Glass Tray Required

#### **DESIGNER DOORS**

BENTLEY 39 / 42 / 48



DD2 – Series 2






**WALL SURROUND** 

### **GLASS AND STONE MEDIA OPTIONS\***



MQG5ZG - Zircon Glacier Ice Glass



MQG5A - Cobalt Ember Glass



MQG5B - Black Ember Glass



MQG5C - Bronze Ember Glass



MQG5W - White Ember Glass



MQEMBER - Ember Chunks



MQSTONE - Decorative Stones



MQROCK2 - Natural Rocks



 ${\tt MQROCK3-Multi-Colored\ Rocks}$ 



RBCB1 – Multi-Colored Cannonballs



#### **LINERS**



RLT – Traditional Brick BENTLEY 34/39/42/48



RLH – Herringbone Brick BENTLEY 34/39/42/48



RRH – Red Herringbone Brick BENTLEY 39 / 42



RLS – Stacked Brick BENTLEY 39 / 42 / 48



RLF – Fluted BENTLEY 39 / 42 / 48



PL – Porcelain Reflective BENTLEY 34/39/42/48

#### **SERENE 47**

# SERENE

ZERO CLEARANCE DIRECT VENT GAS FIREPLACE

# A FEELING OF **SERENITY.**

At the end of a busy day, cozy up to the **SERENE**. With beautiful designer details and the highest quality craftsmanship, Serene combines pure comfort with a wow-factor that comes from your choice of rocks and driftwood, decorative stones, cannonballs or ember glass. Relax and unwind the Serene way.



View the full Serene brochure here.



#### BOTTOM LEFT

SERENE 47 (ZCVRB47N)

Glass Media (Bronze) MQZCVRB47RLF Liner (Fluted) (Shown as a Vented Chase – top of chase is open.)



#### BELOW

SERENE 47 (MOZCVRB47NE2)
MORBRW Log Set (Birchwood)
ZCVRB47S1SS Surround (Stainless Steel)
MQSTONE10 Decorative Stones
ZCVRB47PL Liner (Porcelain Reflective)







SERENE 60 (MQZCVRB60NE2)
MQ46D Log Set (Driftwood)
MQSTONE Decorative Stones
MQRB60RLS Liner (Stacked Brick)
ZCVRB60S1BL Surround (Black)
(Shown as a Vented Chase – top of chase is open)





SERENE 60 (ZCVRB60N) RBCB1 Stone Media (Cannonballs)
ZCVRB60PL Liner (Porcelain Reflective)



SERENE 60 (ZCVRB60N) MQG5W Glass Media (White) ZCVRB60PL Liner (Porcelain Reflective)

### **LOG SETS**



MQ46D - Driftwood



MQRBD1 – Driftwood with Rocks



MQRBD2 - Driftwood



MQRBD3/MQRBD4 - Driftwood




MQRBRW - Birchwood

### **GLASS AND STONE MEDIA OPTIONS\***



MQG5ZG - Zircon Glacier Ice Glass



MQG5A - Cobalt Ember Glass



MQG5B - Black Ember Glass



MQG5C - Bronze Ember Glass



MQG5W - White Ember Glass



 ${\bf MQEMBER-Ember\ Chunks}$ 



 ${\bf MQSTONE-Decorative\ Stones}$ 



MQROCK2 - Natural Rocks



MQROCK3 - Multi-Colored Rocks



RBCB1 – Multi-Colored Cannonballs

\*Glass Tray Required

MARQUIS COLLECTION

22

#### **LINERS**



RLS – Stacked Brick SERENE 60



RLF – Fluted SERENE 47



PL – Porcelain Reflective SERENE 47 / 60

### **VENTED CHASE OPTION**

The chase of the appliance may be vented to achieve Cool Touch Walls or reduced Mantel Clearances. The following options are available to vent the chase:

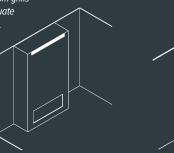
- The top of the chase can be left open.
- A grill can be installed on the front of the chase.
- If the chase bumps out into the room, side grills can be installed on each side of the chase.

#### See illustrations and manual for further information.

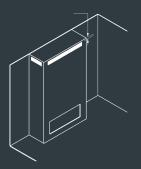
Minimum enclosure height for a vented chase is measured from bottom of fireplace, ventilation of minimum free air opening is required. Choose between our Enclosure Grills (Front or Sides) or Custom Grill (if custom grills are used the louvers cannot slope) or adequate ventilation opening as stated in the manual.

Grill or opening must meet minimum (as specified in the installation manual) of chase top/ceiling.

NOTE: To vent the fireplace chase, removal of vent shields from the fireplace is required.



Framing to ceiling with open front



Framing to ceiling with front or side vents



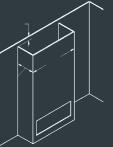
Framing to ceiling, minimum enclosure with front or side vents

# WALL SURROUNDS









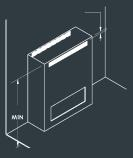
Open chase framing with enclosure min. below ceiling



Minimum enclosure with front or side vents



Framing to ceiling with vents at front and back



Minimum enclosure with front and back vents

## **SKYLINE**

ZERO CLEARANCE DIRECT VENT GAS FIREPLACE

### BOTTOM LEFT

#### SKYLINE (ZCVRB3622N)

Ember Glass (Bronze)
Z3622PRL Liner (Porcelain Reflective)
ZCVRB36SWFBL Flatt Surround (Black)
ULK2 Universal Light Kit (Optional)


# ENJOY **THE VIEW.**

There is nothing subtle about this **SKYLINE**.

Its pure sophistication makes a statement with wide-view appeal and flexibility. Choose from the rocks and driftwood, decorative stones or ember glass in a choice of colors for a sleek contemporary look.



View the full Skyline brochure here.



BELOW

#### SKYLINE (MQRB4236NT)

Ember Glass (White) HB42CVCK Designer Clean View Circulating Kit



#### SKYLINE

#### SKYLINE (ZCVRB3622N)

Ember Glass (Bronze)
MQRBD1 Media Set (Contemporary Rock & Driftwood)
Z3622PRL Liner (Porcelain Reflective)
ZCVRB36SBL Edge Surround (Black)





**SKYLINE (ZCVRB3622N)**Ember Glass (Bronze)
MQRBD1 Media Set (Contemporary Rock & Driftwood)
Z3622PRL Liner (Porcelain Reflective)



SKYLINE (ZCVRB3622N)
Ember Glass (Bronze)
Z3622PRL Liner (Porcelain Reflective)
ZCVRB36SSS Edge Surround (Stainless Steel)
ULK2 Universal Light Kit (Optional)

**SKYLINE** > **ACCESSORIES FIREPLACES** 

### **LOG SETS**





MQRBD1 – Rock & Driftwood Set


MQRBD4 - Dirftwood

#### **GLASS AND STONE MEDIA OPTIONS\***









MQG5ZG - Zircon Glacier Ice Glass

MQG5A - Cobalt Ember Glass

MQG5B - Black Ember Glass

MQG5C - Bronze Ember Glass









MQG5W - White Ember Glass

 ${\bf MQEMBER-Ember\ Chunks}$ 

MQSTONE – Decorative Stones

MQROCK2 - Natural Rocks



MQROCK3 – Multi-Colored Rocks

\*Glass Tray Required

#### **WALL SURROUNDS**



ZCVRB36SBL – Edge Black ZCVRB3622 ONLY



ZCVRB36SSS – Edge Stainless Steel ZCVRB36SWFBL – Flatt Black ZCVRB3622 ONLY



ZCVRB3622 ONLY

### **LINER**



PL - Porcelain Reflective ZCVRB3622 ONLY

## **SOLACE**

ZERO CLEARANCE DIRECT VENT GAS FIREPLACE

#### BOTTOM LEFT

#### SOLACE (HBZDV4736N)

LOGF36 Log Set (Split Oak) VLBIT4 Log Bits HB47RRH Liner (Herringbone Brick) HB47CVCK Designer Clean View Circulating Kit

## **FIND YOUR** SOLACE.

Imagine lively gatherings or times of quiet reflection in front of the beautiful **SOLACE**. Available in four sizes, the Solace allows you to transform your fireplace into something truly unique.

With so much style and attention to detail, the Solace is available in a range of styles. You can choose from our mid-efficient rated fireplace for ambiance and taking the chill out of the room, or our higher-efficient version for additional warmth.



View the full Solace brochure here.





BELOW

SOLACE II (HBZDV3624NE)
MQLOGC45 Log Set (Burnt Oak)
HB36RLH Liner (Herringbone Brick)
HB36CVCK Designer Clean View Circulating Kit







#### ABOVE

SOLACE (MOHBZDV4236N) LOGF36 Log Set (Split Oak) HB42GBL Grills (Black) HB42RLT Liner (Traditional Brick)

#### LEFT

SOLACE II (HBZDV4224N) MQLOGC45 Log Set (Burnt Oak) HB42GBL Grills (Black) HB42RLT Liner (Traditional Brick)

SOLACE > ACCESSORIES FIREPLACES

### **LOG SETS**







LOGC44 SOLACE II



MQLOGC45 – Burnt Oak SOLACE II

### **STONE MEDIA OPTIONS\***




MQROCK2 - Natural Rocks



MQROCK3 - Multi-Colored Rocks

\*Requires Support Platform (Solace I only)

### **LINERS**



PL – Porcelain Reflective



RLT - Traditional Brick



RLH – Herringbone Brick



RRH – Red Herringbone Brick HB47 ONLY

## **SOLARA II**

ZERO CLEARANCE DIRECT VENT GAS FIREPLACE

#### BOTTOM LEFT

#### SOLARA II (ZCV3622N)

LOGC51 Log Set (Split Oak) ZCV3622PRL Liner (Porcelain Reflective) ZCV36SWFBL Surround (Flatt – Black)

# ADD SOME **SIZZLE.**

Incredibly versatile, the **SOLARA** is perfectly at home with a classic mantle or contemporary wall surround. Plus you can also choose a log set or a contemporary rock set.



View the full Solara brochure here.





#### BELOW

SOLARA II (ZCV3622N)
MOLOGC23 Log Set (Driftwood)
ZCV3622PRL Liner (Porcelain Reflective)
ZCV36SWFBL Surround (Flatt – Black)



SOLARA II (ZCV3622N) MQLOGC22 Log Set (Split Oak) ZCV3622ML Liner (Metal Brick)



**SOLARA II > ACCESSORIES FIREPLACES** 

### **LOG SETS**







MQLOGC23 - Driftwood



LOGC51 – Split Oak

#### **STONE MEDIA OPTIONS**



MQROCK2 - Natural Rocks



MQROCK3 - Multi-Colored Rocks

#### **LINERS**



PL - Porcelain Reflective



ML – Metal Brick

### **SURROUNDS**



ZCV36S1BL – Hearth Mount Black

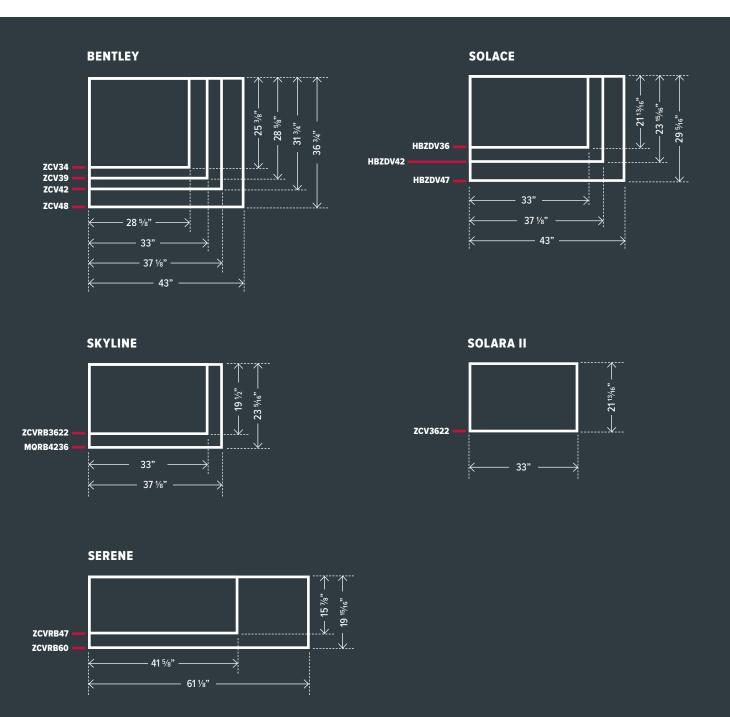


ZCV36SWFBL - Flatt Black

SOLARA II (ZCV3622N) MQLOGC23 Log Set (Driftwood)
Z3622PRL Liner (Porcelain Reflective)
ZCV36S1BL Surround (Hearth Mount – Black)

# VIEWING AREA DIMENSIONS

**FIREPLACES** 



# FREE STANDING STOVES



## SENTINEL

FREE STANDING DIRECT VENT GAS STOVE

SENTINEL (FDV350NE2) LOGF35 Log Set (Fibre Oak with Embers) F35DB Door (Black with Ceramic Glass)



# STANDING AT **ATTENTION.**

The **SENTINEL** is an efficient
Free standing Direct Vent Gas Stove.
Your best choice for installation
anywhere throughout your home.



View the full Sentinel brochure here.

#### **SENTINEL** > ACCESSORIES

#### **LOG SET**



LOGF35 - Fibre Oak with Embers

#### **LINER**



F35RL – Traditional Brick

### **SAFETY SCREEN BARRIER**



## **TITAN**

FREE STANDING DIRECT VENT GAS STOVE

**TITAN (FDV200SN)**LOGF200 Log Set (Split Oak)
FDV200RL Liner (Traditional Brick)

# A CHAMPION OF **STRENGTH.**

The **TITAN** Direct Vent Gas Stove provides sealed combustion where it draws in outside air. This model can be vented either horizontally or vertically.



View the full Titan brochure here.



TITAN > ACCESSORIES

#### **LOG SET**




LOGF200 - Split Oak

#### **LINER**



FDV200RL – Traditional Brick



TITAN (FDV200SNE2) LOGF200 Log Set (Split Oak) FDV200RL Liner (Traditional Brick)



## **VANTAGE**

FREE STANDING DIRECT VENT GAS STOVE

#### VANTAGE (MQFDV453NE2)

F450FBL Door Front (Charcoal with Black Posts)
MQ453SDBL Door Sides (Solid Charcoal Panel with Black Frame)
MQL0GF453 Log Set (Driftwood)
MQ453RLH Liner (Herringbone Brick)

# GET THE BEST **VANTAGE.**

Every angle gives you a beautiful view of the flames with the **VANTAGE** by Marquis.

This contemporary take on a classic wood stove adds warmth with a sleek charcoal finish and flat black accent. Amp up the impact with your choice of log sets, decorative stones, rocks, and cannonballs or even ember glass.



View the full Vantage brochure here.





VANTAGE (MOFDV453NE2)
F450FBL Door Front (Charcoal with Black Posts)
MQ453SDBL Door Sides (Solid Charcoal Panel with Black Frame)
MQG5C Glass Media (Bronze)
MQ453PL Liner (Porcelain Reflective)



#### VANTAGE (MQFDV453NE2)

F450FBL Door Front (Charcoal with Black Posts) MQ453SDBL Door Sides (Solid Charcoal Panel with Black Frame) MQLOGF452 Log Set (Oak) MQ453RLH Liner (Herringbone Brick)





#### VANTAGE (FDV451NE2)

F450FBL Door Front (Charcoal with Black Posts) F451SDSBL Door Sides (Solid Charcoal Panel

with Black Frame)
MGG5C Glass Media (Bronze)
MQROCK3 Rock Set (Multi-Colored)
F451RLT Liner (Traditional Brick)



#### VANTAGE (FDV451NE2)

F450FBL Door Front (Charcoal with Black Posts) F451SDSBL Door Sides (Solid Charcoal Panel with Black Frame)
MQGSC Glass Media (Bronze)
RBCB1 Stone Media (Cannonballs)
F45LG Log Grate



#### VANTAGE (MQFDV453NE2)

F450FBL Door Front (Charcoal with Black Posts) MQ453SDBL Door Sides (Solid Charcoal Panel

with Black Frame)
MGGSC Glass Media (Bronze)
MQSTONE Stone Media (Decorative)
MQ451RLH Liner (Herringbone Brick)

### **LOG SETS**








LOGF451 – Oak

MQLOGF453 - Dirftwood

### **GLASS AND STONE MEDIA OPTIONS**










MQG5ZG – Zircon Glacier Ice Glass

MQG5A - Cobalt Ember Glass

MQG5B – Black Ember Glass

MQG5C - Bronze Ember Glass









MQG5W - White Ember Glass

 ${\bf MQEMBER-Ember\ Chunks}$ 

MQSTONE – Decorative Stones

MQROCK2 - Natural Rocks





MQROCK3 – Multi-Colored Rocks

RBCB1 - Multi-Colored Cannonballs

#### **LINERS**









RLT – Traditional Brick

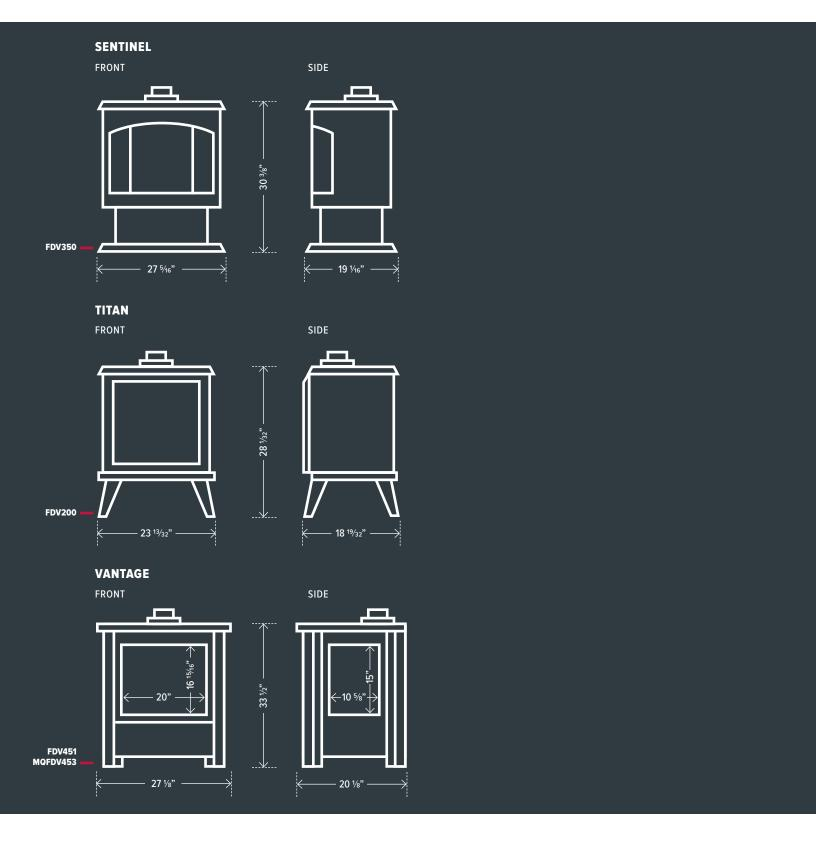
RLH – Herringbone Brick

RLF – Fluted

PL – Porcelain Reflective

# DIMENSIONS AND SIZING

FREE STANDING STOVES



# **INSERTS**



## **CAPELLA 26**

**DIRECT VENT GAS FIREPLACE INSERT** 

# UPDATE YOUR **NATURAL BEAUTY.**

Transform your existing wood burning fireplace into an updated focal point with the **CAPELLA** insert. Beautifully crafted, the Capella features the expansive Clean View and adapts easily to your style.



View the full Capella brochure here.

#### CAPELLA 26 (IDV26NE2)

I26CV2BL Clean View (Black) MQROCK3 Stone Media (Multi-Colored Rocks) MQRSP4 Rock Support Platform IDV26PRL Liner (Porcelain Reflective)







#### **CAPELLA 26**

50

CAPELLA 26 (IDV26NE2)
126CVPF2BL Clean View (Picture Frame – Black)
MQLOGF26 Log Set (Split Oak)
IDV26RL Liner (Traditional Brick)



CAPELLA 26 (IDV26NE2)
126CV3BL Clean View (Black)
MQLOGF26 Log Set (Split Oak)
IDV26RL Liner (Traditional Brick)



#### CAPELLA 26 (IDV26NE2)

I26CV1BL Clean View (Black) MQLOGF26 Log Set (Split Oak) I26S1BL Surround (Black) IDV26RL Liner (Traditional Brick)





**CAPELLA 26** > ACCESSORIES

### **LOG SETS**






MQLOGF26 - Split Oak

LOGF27 – Split Oak

### **GLASS AND STONE MEDIA OPTIONS\***









MQG5ZG - Zircon Glacier Ice Glass

MQG5A - Cobalt Ember Glass

MQG5B - Black Ember Glass







MQG5C - Bronze Ember Glass

MQG5W - White Ember Glass

MQEMBER – Ember Chunks







 ${\bf MQSTONE-Decorative\ Stones}$ 

MQROCK2 - Natural Rocks

MQROCK3 - Multi-Colored Rocks

\*Glass Tray or Rock Support Platform Required

#### **LINERS**





RLT – Traditional Brick

PL – Porcelain Reflective

### **CAPRI 24/34/44**

**DIRECT VENT GAS FIREPLACE INSERT – FLUSH MOUNT SERIES** 

# **INSERT** YOUR STYLE HERE.

The **CAPRI** Insert is a wonder, able to transform an existing wood burning fireplace into an updated focal point in any room. This Flush Mount Series is available in three sizes and your choice of liner, driftwood, oak or birch log set, decorative stone, or five different colors of crushed glass media.

With so many options, you'll find the Capri is perfectly attuned to your décor vision.



View the full Capri brochure here.



#### CAPRI 24

#### BOTTOM LEFT

CAPRI 24 (IDV24NE2) I24CV1BL Clean View (Black) MQLOGF24DW Log Set (Driftwood)




CAPRI 24 (IDV24NE2) MQG5W Glass Media (White)



CAPRI 24 (IDV24NE2) MQG5W Glass Media (White) RBCB1 Stone Media (Cannonballs)



CAPRI 24 (IDV24NE2)
MQG5W Glass Media (White)
MQSTONES Stone Media (Decorative)





CAPRI 34 (IDV34NE2) 134CV1BL Clean View (Black) MQSTONE Stone Media (Decorative) MQRSP8 Glass Support Platform



CAPRI 34 (IDV34NE2)
M034CV3BL Clean View (Black)
M034DD1BL Designer Door (Series 1)
MQLOGF34 Log Set (Split Oak)
IDV33RL Liner (Traditional Brick)

















CAPRI 44 (IDV44NE2)
MO44CV3BL Clean View (Black)
MQ44SF1BL Door Frame (Black)
144S4432BL Surround (Black)
MORSP11 Support Platform
MOLOGF453 Log Set (Driftwood)
IDV36RLT Liner (Traditional Brick)



CAPRI 44 (IDV44NE2) LOGF36 Log Set (Split Oak) IDV36RLH Liner (Herringbone Brick)

#### CAPRI 34/44 > ACCESSORIES

### **LOG SETS**



MQLOGF34 - Split Oak IDV34/44



LOGF35 – Split Oak



LOGF36 – Split Oak



MQLOGF33/453 — Driftwood MQRSP11 REQUIRED



MQRBD4 – Driftwood MQRSP11 & 15 LBS GLASS MEDIA REQUIRED




MQRBRW — Birchwood MQRSP11 & 15 LBS GLASS MEDIA REQUIRED

CAPRI 34/44 > ACCESSORIES INSERTS

#### **GLASS AND STONE MEDIA OPTIONS\***



MQG5ZG – Zircon Glacier Ice Glass



MQG5A - Cobalt Ember Glass



MQG5B - Black Ember Glass



MQG5C - Bronze Ember Glass



MQG5W - White Ember Glass



MQEMBER - Ember Chunks



MQSTONE - Decorative Stones



MQSTONE10 - Decorative Stones



MQROCK2 - Natural Rocks



MQROCK3 - Multi-Colored Rocks



#### **LINERS**



RLT – Traditional Brick CAPRI 34/44



RLH – Herringbone Brick CAPRI 44



RLF – Fluted CAPRI 34/44



PL – Porcelain Reflective CAPRI 34/44

#### **DESIGNER DOORS AND FRAMES\***



Designer Frame



DD1 – Series 1

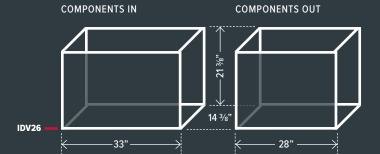
\*Required for MQ34CV3, MQ34CV4PF and MQ44CV3

## **DIMENSIONS**

INSERTS


### **MINIMUM FIREPLACE OPENING**

#### **CAPELLA 26**

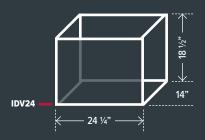


### **VIEWING AREA**

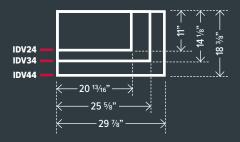
#### **CAPELLA 26**



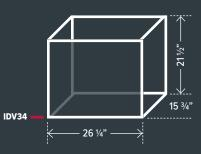
#### **CAPRI 24/34/44**



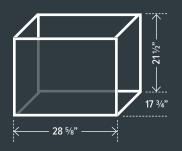
#### CAPRI 24/34/44



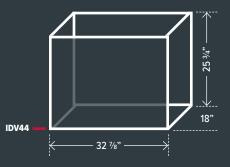
#### I34CV6BL



#### I34CV1 / MQ34CV2 / MQ34CV3 / MQ34CV4PF



I44CV1 / MQ44CV2 / MQ44CV3



# MULTI-SIDED FIREPLACES



## **ATRIUM**

ZERO CLEARANCE DIRECT VENT GAS FIREPLACE

#### BOTTOM LEFT

#### ATRIUM (MCVP42NH) - PENINSULA

MQG5C Ember Glass (Bronze) MP42GT Glass Tray MQ42LOG1 Log Set (Driftwood) MP42PL Liner (Porcelain Reflective)

# **LOOK GREAT**FROM EVERY ANGLE.

When the view is this good, you want to be able to see it from every angle. That's why the **ATRIUM** is an ideal 3-sided designer option to divide entertaining areas and create maximum impact and warmth.

Our Peninsula can be customized with your choice of brick liner, driftwood, logs, ember glass or rocks.



View the full Atrium brochure here.






BELOW

ATRIUM (MCVP42NH) – PENINSULA M042L0G2 Log Set (Oak) M42LG Log Grate MP42RLT Liner (Traditional Brick)







ATRIUM (MCVP42NH) – PENINSULA MQG5ZG Ember Glass (Zircon Ice) MP42GT Glass Tray MP42PL Liner (Porcelain Reflective)



ATRIUM (MCVP42NH) – PENINSULA MQG5C Ember Glass (Bronze) MP42GT Glass Tray MQSTONE Decorative Stones MP42PL Liner (Porcelain Reflective)



ATRIUM (MCVP42NH) – PENINSULA MQG5C Ember Glass (Bronze) MP42GT Glass Tray MQROCK2 Stone Media (Natural Rocks) MP42PL Liner (Porcelain Reflective)

ATRIUM > ACCESSORIES MULTI-SIDED FIREPLACES

### **LOG SETS\***













M42LOG3 - Driftwood (6 piece)


MQ42LOG1 - Driftwood (8 piece)

\*Glass Tray Required

**GLASS AND STONE MEDIA OPTIONS\*** 









MQG5A - Cobalt Ember Glass



MQG5B - Black Ember Glass



MQG5C - Bronze Ember Glass



MQG5W - White Ember Glass



MQEMBER – Ember Chunks



MQSTONE – Decorative Stones



MQROCK2 - Natural Rocks



MQROCK3 – Multi-Colored Rocks



RBCB1 – Multi-Colored Cannonballs

#### **LINERS**



RLT – Traditional Brick



PL - Porcelain Reflective

## **BENTLEY ST**

ZERO CLEARANCE DIRECT VENT GAS FIREPLACE

# **TWO SIDES**TO THIS STORY.

With an expansive glass viewing area and clever designer options, we thought the Bentley was pure designer perfection. Now, we've introduced the see-through **BENTLEY ST** which means you get the same view... twice!

Being able to enjoy the beauty and warmth from both sides means we've doubled the reasons to love the Bentley ST.



View the full Bentley ST brochure here.













BENTLEY ST (MCVST42NH)
ZCV42S1BL Surround (Hearth Mount 4" Wide)
MST42GT Glass Tray
MQG5C Ember Glass (Bronze)
MQROCK2 Rock Set (Natural)
MST42PL Liner (Porcelain Reflective)



BENTLEY ST (MCVST42NH)
ZCV42S1PFBL Surround (Picture Frame 4" Wide)
MST42GT Glass Tray
MQG5C Ember Glass (Bronze)
MQ42L0G1 Log Set (Driftwood)
MST42PL Liner (Porcelain Reflective)



BENTLEY ST (MCVST42NH)
ZCV42S2PFBL Surround (Picture Frame 1 5%" Wide)
MST42GT Glass Tray
MQG5ZG Ember Glass (Zircon Ice)
MQ42LOG1Log Set (Driftwood)
MST42PL Liner (Porcelain Reflective)

## **BENTLEY ST (MCVST42NH)** MST42GT Glass Tray MQG5C Ember Glass (Bronze) MQSTONE Stone Media (Decorative) MST42PL Liner (Porcelain Reflexctive)



### **LOG SETS**



M42LOG4 - Oak



MQ42LOG2 - Oak



M42LOG3 - Driftwood



MQ42LOG1 - Driftwood




#### **GLASS AND STONE MEDIA OPTIONS\***

#### \*Glass Tray Required









MQG5A - Cobalt Ember Glass



MQG5B - Black Ember Glass



MQG5C - Bronze Ember Glass



MQG5W - White Ember Glass



MQEMBER - Ember Chunks



MQSTONE – Decorative Stones



MQROCK2 - Natural Rocks



MQROCK3 - Multi-Colored Rocks



RBCB1 - Multi-Colored Cannonballs

#### **DESIGNER DOORS**



DD1 – Series 1



DD2 - Series 2



DD3 - Series 3 (Arched)

**LINERS** 

### **WALL SURROUNDS**



Black - 15/8" Width

RLT – Traditional Brick



PL - Porcelain Reflective

### **ENCLAVE**

ZERO CLEARANCE DIRECT VENT BAY PENINSULA GAS FIREPLACE

# CREATING A **NEW DIMENSION.**

Its wraparound view captivates from every angle. Luring you in with its three-dimensional sightlines, the **ENCLAVE** from Marquis creates a sleek and cleverly designed gathering point for the heart of your home.

Amazingly versatile, this beguiling fireplace adapts to suit any room with options for a Single Side, Corner or a Bay Peninsula. It transforms completely with your choice of fireplace liner and accessories that range from driftwood logs and contemporary rocks to cannonballs and glass.

With the ENCLAVE'S innovative vented chase technology you may now cover the fireplace with combustible materials up to the glass door opening.




View the full Enclave brochure here.

#### BOTTOM LEFT

#### **ENCLAVE 48 (MQVLBG48NE2)**

VL48EG Grill Kit (for Enclosure) MQGSC Ember Glass (Bronze) MQRBRW Log Set (Birchwood) MQSTONE10 Stone Media (Decorative) MQVL48RGB Back Liner (Reflective Glass)





BELOW

ENCLAVE 60 (MQVLBG60NE2) MQG5C Ember Glass (Bronze) MQVL60RGB Back Liner (Reflective Glass)















ENCLAVE 48 (MOVLBG48NE2)
VLBGCK Corner Kit, MQG5C Ember Glass (Bronze), MQRBD3 Log Set (Driftwood)



ENCLAVE 48 (MQVLBG48NE2)
VLBGCK Corner Kit, MQG5C Ember Glass (Bronze), MQ46D Log Set (Driftwood),
MQVL48RGB Back Liner (Reflective Glass)



ENCLAVE 48 (MQVLBG48NE2)
MQG5C Ember Glass (Bronze), MQVL48RLFB2 Back Liner (Fluted Brick)



**ENCLAVE 60 (MQVLBG60NE2)** 

MQG5C Ember Glass (Bronze), MQLOGF48D Log Set (Driftwood), MQSTONE10 Stone Media (Decorative), MQVL60RLSB Liner (Stacked Brick)



**ENCLAVE 60 (MQVLBG60NE2)** 

MQG5C Ember Glass (Bronze), MQVL60RBG Liner (Reflective Glass)



ENCLAVE 60 (MQVLBG60NE2)

MQG5C Ember Glass Media (Bronze), MQRBD3 Log Set (Driftwood), MQSTONE10 Stone Media (Decorative), MQVL60RLSB Liner (Stacked Brick)







#### **ENCLAVE 72**



ENCLAVE 72 (MQVLBG72NE2)
MQG5W Ember Glass (White), MQVL72RGB Back Liner (Reflective Glass)



ENCLAVE 72 (MOVL72NE2)
MQG5A Ember Glass (Cobalt), MQVL72RGB Back Liner (Reflective Glass)



ENCLAVE 72 (MOVLBG72NE2)
MQG5C Ember Glass (Bronze), MQLOGF48D Log Set (Driftwood), MQSTONE10 Stone Media (Decorative), MQVL72RGB Back Liner (Reflective Glass)





#### **LOG SETS**



MQLOGF340AK — Oak ENCLAVE 34



MQLOGF34BW – Birchwood ENCLAVE 34



MQ42D – Driftwood ENCLAVE 34



MQLOGF453 – Driftwood ENCLAVE 34



MQ46D – Driftwood ENCLAVE 48 / 60 / 72



MQRBD1 – Driftwood with Rocks ENCLAVE 48/60/72



MQRBD4 (3-piece) / MQRBD3 (5-piece) — Driftwood ENCLAVE 34 / 48 / 60 / 72



MQLOGF48D - Driftwood\* ENCLAVE 48 / 60 / 72



MQRBD2 – Driftwood ENCLAVE 48 / 60 / 72



MQRBRW – Birchwood ENCLAVE 34 / 48 / 60 / 72

#### **LINERS**



RLT – Traditional Brick ENCLAVE 34



RLF – Fluted ENCLAVE 34 / 48 / 60 / 72



RLS – Stacked Brick ENCLAVE 48 / 60 / 72




GL – Glass Reflective ENCLAVE 34 / 48 / 60 / 72

**ENCLAVE** > **ACCESSORIES** MULTI-SIDED FIREPLACES

#### **GLASS AND STONE MEDIA OPTIONS**









MQG5B - Black Ember Glass



MQG5C - Bronze Ember Glass



MQG5W - White Ember Glass



MQEMBER - Ember Chunks



MQSTONE – Decorative Stones



MQROCK2 - Natural Rocks



MQROCK3 - Multi-Colored Rocks



RBCB1 - Multi-Colored Cannonballs

#### **INFINITE**

ZERO CLEARANCE DIRECT VENT GAS FIREPLACE

## **INFINITE**POSSIBILITIES.

A fabulously sleek stretch of dancing flames delivers **INFINITE** possibilities in this modern zero clearance gas fireplace by Marquis.



View the full Infinite brochure here.



#### BOTTOM LEFT

#### **INFINITE (MQRB6961NE2)**

MQRB69BK Back Shield Kit (for Single-Sided Viewing) MQRBD2 Log Set (Driftwood) MQROCK3 Rock Set (Multi-Colored) MQEMBER Stone Media (Ember Chunks)



#### BELOW

#### INFINITE (MQRB4436NE2)

MORB44BK Back Shield Kit (for Single-Sided Viewing)
MORB4436PLB Back Liner (Porcelain Reflective)
MORB5143PLE End Liners (Porcelain Reflective)







INFINITE > ACCESSORIES

#### **LOG SETS**



MQ46D — Driftwood INFINITE 5143 / 6961



MQRBD1 – Driftwood with Rocks



MQRBD2 - Driftwood



MQRBD3 / MQRBD4 – Driftwood 5 PIECE 3 PIECE




 ${\sf MQRBRW-Birchwood}$ 

INFINITE > ACCESSORIES MULTI-SIDED FIREPLACES

#### **GLASS AND STONE MEDIA OPTIONS**




MQG5ZG - Zircon Glacier Ice Glass



MQG5A - Cobalt Ember Glass



MQG5B - Black Ember Glass



MQG5C - Bronze Ember Glass



MQG5W - White Ember Glass



MQEMBER - Ember Chunks



MQSTONE – Decorative Stones



MQROCK2 - Natural Rocks



MQROCK3 - Multi-Colored Rocks




RBCB1 – Multi-Colored Cannonballs

#### **LINERS**



RLF — Fluted SINGLE SIDED MODELS ONLY



PL – Porcelain Reflective

#### **SURROUNDS**



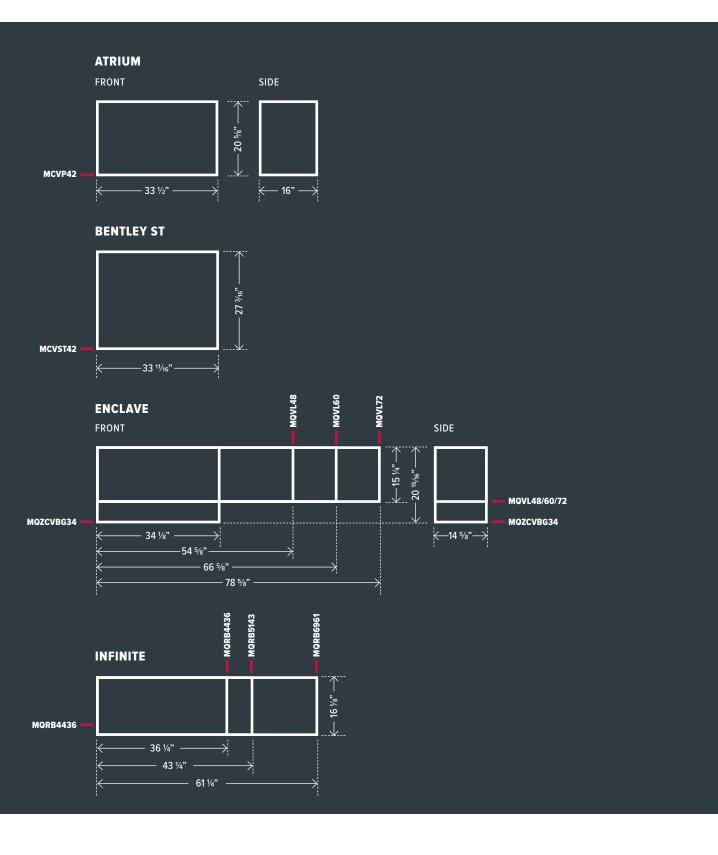




Stainless Steel

# VIEWING AREA DIMENSIONS

**MULTI-SIDED FIREPLACES** 



#### OUTDOOR LIVING



#### **AURORA**

ZERO CLEARANCE OUTDOOR GAS FIREPLACE

AURORA (OFP42NS)
MQG5W Ember Glass (White)
MQROCK3 Stone Media (Multi-Colored Rocks)



AURORA > ACCESSORIES OUTDOOR LIVING

#### **LOG SET**



LOGF36 - Split Oak

#### **TRIM**



STAINLESS

#### **LINERS**



OFP42RLT – Traditional Brick



OFP42RLH – Herringbone Brick

#### **GLASS AND STONE MEDIA OPTIONS**



MQG5ZG - Zircon Glacier Ice Glass



MQG5A - Cobalt Ember Glass



MQG5B - Black Ember Glass



MQG5C - Bronze Ember Glass



MQG5W - White Ember Glass



MQSTONE – Decorative Stones



MQROCK2 - Natural Rocks



MQROCK3 - Multi-Colored Rocks



#### **BOLA**

**OUTDOOR GAS FIRE BOWL** 

#### BOTTOM LEFT

#### BOLA (FP2085LPT)

FPB30SGT Concrete Fire Bowl (Smooth Grey) MLR1410 Stone Media (Lava Rock)


## TAKE COMFORT **OUTDOORS.**

The **BOLA** is perfect way to enhance the enjoyment of any outdoor space. Ideally suited for use on a wood deck or patio, the Bola comes complete with lava rock and is fuelled by either natural gas or propane. Decorate your BOLA with your choice of decorative stone, or five different colors of crushed glass media.



View the full Bola brochure here.





BELOW

BOLA (FP2085LPT)

FPB30TBT Concrete Fire Bowl (Textured Charcoal)
MQG5A Ember Glass (Cobalt)





#### **OPTIONAL COVER**



FP20COV — Table Top Cover Conveniently covers up propane tank when fire pit is in use.

**COMPONENTS** 



FP2085NT Round Outdoor Gas
Fire Pit with MQSTONE Stone
Media (Decorative)

FP2085NT Round Outdoor
Gas Fire Pit with FP20SSRT
Stainless Steel Ring

·

**FP2785 RECTANGULAR FIRE PIT** 



BOLA FP2785 > ACCESSORIES

#### OPTIONAL COVER





FP27COV - Fire Pit Cover

#### **LOG SETS**



LOGC85 - Oak



LOGC86 – Oak

#### **LOG SETS**







LOGC86 - Oak

#### **BOLA COLOURS**



**Textured Charcoal** 



Smooth Grey

**GLASS AND STONE MEDIA OPTIONS** 


# BOLA (FP2085NT) FPB30TBT Fire Bowl (Textured Charcoal) MQSTONE Stone Media (Decorative)












MQG5A - Cobalt Ember Glass







MQSTONE - Decorative Stones



#### **BOLA COVER**



FPB30COVB - Bola Cover

#### **TRIM RING**

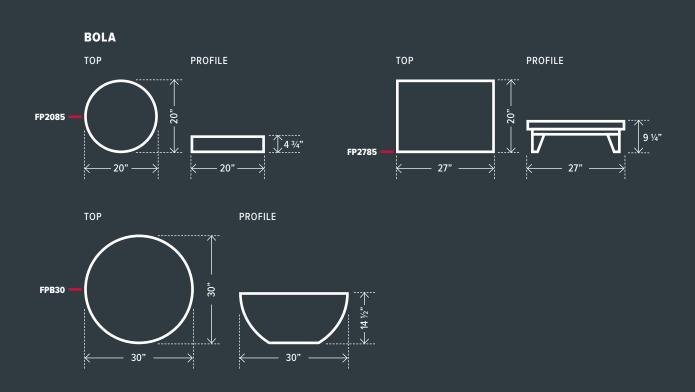


FPB32TRG - Trim Ring

# VIEWING AREA DIMENSIONS

**OUTDOOR LIVING** 

# AURORA ©ER ST 1/8"



# STYLING OPTIONS



#### **LOG SETS**



View the full Marquis Flame Gallery here.



LOGC85 - Split Oak (4 pc)



LOGC86 - Oak



LOGF3 - Split Oak (5 pc)



LOGF26 – Fibre Split Oak



LOGF27 – Fibre Split Oak



LOGF35 – Fibre Split Oak



LOGF36 - Fibre Split Oak



LOGF200 - Split Oak



LOGF452 - Oak



M42LOG3 - Driftwood



M42LOG4 - Oak



MQ42LOG1 - Oak Driftwood (8 pc)



MQLOG48D - Driftwood (6 pc)



MQ39D - Driftwood (4 pc)



MQ42D - Driftwood (6 pc)




MQ46D - Driftwood (3 pc)



MQLOGC22 - Split Oak

LOG SETS STYLING OPTIONS





MQRBRW - Birchwood

# ACCESSORIES GALLERY



View the full Marquis Accessories Gallery here.

#### **GLASS AND STONE MEDIA OPTIONS**




MQG5ZG - Zircon Glacier Ice Glass




MQG5A - Cobalt Ember Glass



MQG5B - Black Ember Glass



MQG5C - Bronze Ember Glass



MQG5W - White Ember Glass



MQEMBER - Ember Chunks



MQSTONE - Decorative Stones



RBCB1 - Multi-Colored Cannonballs



MQROCK2 - Natural Rocks



MQROCK3 - Multi-Colored Rocks



MLR1410 – Lava Rock

#### LINERS



RLT – Traditional Brick



RLH – Herringbone Brick



RRH – Red Herringbone Brick



RLS – Stacked Brick



ML - Metal Brick



RLF - Fluted



PL - Porcelain Reflective



GL - Glass Reflective

ACCESSORIES GALLERY STYLING OPTIONS

#### **REMOTE CONTROLS**











Z80PT – Wall Mount

#### **DESIGNER DOORS**



#### **WALL SURROUNDS**



#### **FLAME CHART**

| To determine which Flame Display models accommodate your desired fireplace, please refer to the chart below.  MARQUIS COLLECTION MODELS |                            | Multi-Colored Rocks | Natural Rocks | Decorative Ember Glass | Decorative Stones | Contemporary Rocks<br>and Driftwood Options | Glass or Rock<br>Support Platform | Multi-Colored Cannonballs | Oak Log Set | Driftwood Log Set | Birchwood Log Set |
|---|----------------------------|---------------------|---------------|------------------------|-------------------|---|-----------------------------------|---------------------------|-------------|-------------------|-------------------|
| NAME  | MODELS                     |                     |               |                        |                   |   |                                   |                           | L           | OG SETS           | 5                 |
| ATRIUM  | MCVP42                     | •                   | •             | •                      | •                 | •   | •                                 | •                         | •           | •                 |                   |
| AURORA  | OFP42                      | •                   | •             | •                      | •                 |   |                                   |                           | •           |                   |                   |
| BOLA  | FP2085                     | •                   | •             | •                      | •                 |   |                                   |                           | •           |                   |                   |
|   | FP2785                     | •                   | •             | •                      | •                 |   |                                   |                           | •           |                   |                   |
| DENITI EV   | FPB30                      | •                   | •             | •                      | •                 |   |                                   |                           | •           |                   |                   |
| BENTLEY   | ZCV34<br>ZCV39             | •                   | •             | •                      | •                 | •   | •                                 | •                         | •           | •                 | •                 |
|   | ZCV42                      | •                   | •             | •                      | •                 | •   | •                                 | •                         | •           | •                 | •                 |
| BENTLEY 48  | MQZCV48                    | •                   | •             | •                      | •                 | •   | •                                 | •                         | •           | •                 | •                 |
| BENTLEY ST  | MCVST42                    | •                   | •             | •                      | •                 | •   | •                                 | •                         | •           | •                 |                   |
| CAPELLA   | IDV26                      | •                   | •             | •                      | •                 |   | •                                 |                           | ٠           |                   |                   |
| ENCLAVE   | IDV24                      | •                   | •             | •                      | •                 |   | •                                 |                           | •           | •                 |                   |
|   | IDV34                      | •                   | •             | •                      | •                 |   | •                                 |                           | •           | •                 | •                 |
|   | IDV44                      | •                   | •             | •                      | •                 |   | •                                 |                           | •           |                   |                   |
|   | MQZCVBG34<br>MQVL48        | •                   | •             | •                      | •                 | •   |                                   | •                         | •           | •                 | •                 |
|   | MQVL60                     | •                   | •             | •                      | •                 | •   |                                   | •                         |             | •                 | •                 |
|   | MQVLB72                    | •                   | •             | •                      | •                 | •   |                                   | •                         |             | •                 | •                 |
| INFINITE  | MQRB4436                   | •                   | •             | •                      | •                 | •   |                                   | •                         |             | •                 | •                 |
|   | MQRB5143<br>MQRB6961       | •                   | •             | •                      | •                 | •   |                                   | •                         |             | •                 | •                 |
| SENTINEL  | FDV350                     |                     |               |                        |                   |   |                                   |                           | •           |                   |                   |
| SERENE  | ZCVRB47                    | •                   | •             | •                      | •                 | •   |                                   | •                         |             | •                 | •                 |
|   | ZCVRB60                    | •                   | •             | •                      | •                 | •   |                                   | •                         |             | •                 | •                 |
| SKYLINE   | ZCVRB3622                  | •                   | •             | •                      | •                 | •   |                                   | •                         |             | •                 |                   |
|   | MQRB4236                   | •                   | •             | •                      | •                 | •   |                                   | •                         |             | •                 |                   |
| SOLACE  | MQHBZDV3636                | •                   | •             |                        |                   |   | •                                 |                           | •           |                   |                   |
|   | MQHBZDV4236<br>MQHBZDV4736 | •                   | •             |                        |                   |   | •                                 |                           | •           |                   |                   |
| SOLACE II   | HBZDV3624                  | •                   | •             |                        |                   |   | •                                 |                           | •           |                   |                   |
|   | HBZDV4224                  | •                   | •             |                        |                   |   | •                                 |                           | •           |                   |                   |
| SOLARA II   | ZCV3622                    | •                   | •             |                        |                   |   | •                                 |                           | •           | •                 |                   |
| TITAN   | FDV200                     |                     |               |                        |                   |   |                                   |                           | •           |                   |                   |
| VANTAGE   | FDV451                     | •                   | •             | •                      | •                 | •   |                                   | •                         | •           | •                 |                   |
|   | MQFDV453                   | •                   | •             | •                      | •                 | •   |                                   | •                         | •           | •                 |                   |

#### WARRANTY



View the Limited Lifetime Warranty here.

#### LIMITED LIFETIME WRRANTY

This Limited Lifetime Warranty applies only while the unit remains at the site of the original installation and only if the unit is installed inside the continental United States, Alaska, Hawaii, and Canada. The warranty applies only if the unit is installed and operated in accordance with the printed instructions and in compliance with applicable installation and building codes and good trade practices.

#### BASIC ONE YEAR WARRANTY

During the first year after installation, we will provide a replacement for any component part of your unit found to be defective in materials or workmanship, including labour costs. Repair work requires prior approval by Kingsman, labour costs are based on a predetermined rate schedule and any repair work must be done through an authorized Kingsman dealer. (Excluded Components: Accent Light Bulbs, Glass, Gasketing and Paint.)

#### LIMITED LIFETIME WARRANTY

The heat exchanger, combustion chamber and burner of every Kingsman product excluding the Outdoor Firepit are warranted against materials or workmanship during the period the product is owned by the original owner. The part to be replaced must be returned to our distributor in exchange for the replacement part. Any labor, material, freight and/or handling charges associated with any repair or replacement pursuant to this Limited Lifetime Warranty will not be covered by this warranty.


#### GENERAL TERMS

In lieu of providing a replacement part, we may, at our option, provide the distributor's component purchase price from us or a credit equal to the distributor's component purchase pricefrom us toward the purchase of any new unit which we distribute. If a credit is given in lieu of a replacement part, the rating plate from the unit being replaced must be submitted on a warranty claim, and the unit being replaced must be made available to our distributor for disposition.

In establishing the date of installation for any purpose, including determination of the starting date for the term of this Limited Lifetime Warranty, reasonable proof of the original installation date must be presented\*, otherwise the effective date will be based upon the date of manufacture plus thirty (30) days. We will not be responsible for and you, the user, will pay for: (a) damages caused by accident, abuse, negligence, misuse, riot, fire, flood, or Acts of God (b) damages caused by operating the unit where there is a corrosive atmosphere containingchlorine, fluorine, or any other damaging chemicals (other than in a normal residential environment) (c) damages caused by any unauthorized alteration or repair of the unit affecting its stability or performance (d) damages caused by improper matching or application of the unit or the unit's components (e) damages caused by failing to provide proper maintenance and service to the unit (f) any expenses incurred for erecting, disconnecting or dismantling the unit (g) parts or supplies used in connection with service or maintenance (h) damage repairs, inoperation or inefficiency resulting from faulty installation or application (i) electricity or fuel costs or any increase in electricity or fuel cost whatsoever including additional or unusual use of supplemental electric heat.

We shall not be liable for any incidental, consequential, or special damages or expenses in connection with any use or failure of this unit. We have not made and do not make any representation or warranty of fitness for a particular use or purpose, and there is no implied condition of fitness for a particular use or purpose. We make no express warranties except as stated in this Limited Lifetime Warranty. No one is authorized to change this Limited Lifetime Warranty or to create for us any other obligation or liability in connections with this unit. Any implied warranties shall last for one year after the original installation. Some states and provinces do not allow the exclusion or limitation of incidental or consequential damages or do not allow limitations on how long an implied warranty or condition lasts, so the above limitations or exclusions may not apply to you. The provisions of this limited warranty are in additions to and not a modification of or subtraction from any statutory warranties and other rights and remedies provided by law.







Marquis Fireplaces maintains a program of continuous testing, refinement and improvements of all its products. Some aspect of units shown here may be changed at any time without notice or obligation.



Crafted entirely in Canada, each Marquis fireplace is built to the highest standards and made to last.

LIMITED LIFETIME WARRANTY