

SERENE

ZERO CLEARANCE DIRECT VENT GAS FIREPLACE



FEELING **SERENE?**

At the end of a busy day, cozy up to the new **SERENE** by Marquis. With beautiful designer details and the highest quality craftsmanship, **SERENE** combines pure comfort with a wow factor that comes from your choice of rocks and driftwood, decorative stones, cannonballs or ember glass. Relax and unwind the **SERENE** way.

Visit **www.marquisfireplaces.net** to see the latest evolution in fireplaces.

SERENE 47 AND 60

STANDARD FEATURES

- Hi/Low Millivolt or IPI valve system will operate during power failures
- Bronze Glass
- Mobile Home, Bedroom and Bed Sitting Room approved
- Proflame II Models include remote control features flame, fan, thermostat, smart thermostat (WIFI Compatible) and LED lights (non-dimmable)
- Safety Screen Barrier

OPTIONAL FEATURES

Surround: Black or Stainless Steel

Fan Kit: Heat activated with variable speed control

Universal Light Kit (MV/IPI PF1): Two Lamps (accent lighting)

Wall Mount Thermostat: Standard on/off or Programmable 5 day (weekday) and 2 day (weekend)

Log Sets: Three Piece Driftwood Set (MQ46D), Four Piece Driftwood with Four Rocks (MQRBD1), Three Piece Driftwood Log Set (MQRBD4), Five Piece Driftwood Set (MQRBD3), or Five Piece Birch Log Set (MQRBRW)

Media Options: Contemporary Rocks, Decorative Stones, Decorative Ember Glass (Glacier Ice, Cobalt Blue, Black, Bronze, White), Ember Chunks or Multi-Colored Cannonballs

Liners: Porcelain Reflective, Fluted Brick (Serene 47), or Stacked Stone (Serene 60)

Remote Controls: Thermostat on/off, Thermostat on/off modulating, Thermostat on/off modulating, fan control and lights

Enclosure Grill Opening:

Front – SERENE 47 46 ¾" W x 2 5%" H
Front – SERENE 60 60 5%" W x 3 5%" H
Sides – SERENE 47/60 15 ¼" W x 6 5%" H







* Amazon Alexa, Google Home, Smartphone



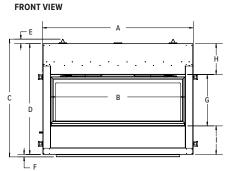




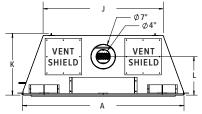




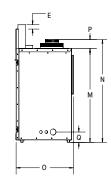
SERENE 47 PRODUCT DIMENSIONS



TOP VIEW



SIDE VIEW



A 46 5/8" B 41 5/8" C 38 5/8" D 35 11/16" E 2 1/4" F 3/4" G 15 7/8" H 11"

I 8 ¹³/₁₆"
 J 34 ⁵/₈"
 K 17 ³/₄"

L 11 ½16" M 29 ½16"

N 31 11/16"

O 17 3/4"

P 2 11/16"

Q 3 ³/₁₆"

FIREPLACE DIMENSIONS

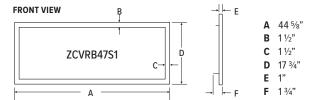
Width Height Depth 46 5/8" 38 5/8" 17 3/4"

FRAMING DIMENSIONS

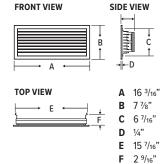
Width Height Depth 47" 38 3/4" 18 1/4"*

*dependent of finishing material used.

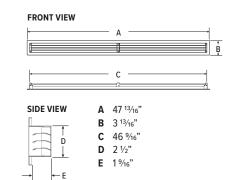
OPTIONAL WALL SURROUND



OPTIONAL SIDE GRILL - VL60EGS



OPTIONAL FRONT ENCLOSURE GRILL - V46EG



SERENE 60

SERENE 60 PRODUCT SPECIFICATIONS

MODEL ZCVRB60N ZCVRB60LP ZCVRB60NE ZCVRB60LPE

> MQZCVRB60NE2 MQZCVRB60LPE2

Fuel Natural Propane **Gas Control** Millivolt / IPI Millivolt / IPI 35,000 BTU 35,000 BTU Input Max. 23,000 BTU 28,000 BTU Input Min. FE (P.4.1-15) 55.27%/56.66% 55.27%/56.66% **Glass Size** 60"W x 17 %"H 60"W x 17 %"H

5"/8" 5"/8" Venting

VENTED CHASE OPTION

WITH OPENINGS (NO GRILLS)

Min. Enclosure Height Min. Opening Below Ceiling

WITH GRILLS (MIN. AIR FREE OPENINGS)

Min. Enclosure Height

Grill Opening (Max. distance from top of enclosure) 3/4"

SERENE 60

Min. 200 sq/in.

76"

1-7/8"

220 sq/in.

76"



ZCVRB60NE Zero Clearance Direct Vent Gas Fireplace (Natural Gas), MQG5W Glass Media (White x2), ZCVRB60PL Porcelain Liners.



ZCVRB60NE Zero Clearance Direct Vent Gas Fireplace (Natural Gas), RBCB1 Cannonballs, ZCVRB60PL Porcelain Liners.

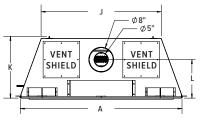
Unit Illustrated: MQZCVRB60NE2 Zero Clearance Direct Vent Gas Fireplace (Natural Gas), ZCVRB60S1BL Surround (Black), MQ46D Driftwood Log Set, MQSTONE10 Decorative Stones, MQRB60RLS Liner (Stacked Brick). (Shown as a Vented Chase – top of chase is open.)



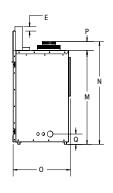


SERENE 60 PRODUCT DIMENSIONS

TOP VIEW



SIDE VIEW



A 66 3/16" B 61 1/8" C 39 9/16" D 38 5/16" E 1/2" F 3/4" G 19 15/16" H 9 9/16"

I 8 ¹³/₁₆"
J 53 ³/₈"
K 19 ³/₈"

L 11 %16" **M** 33 1/16"

N 35 3/4"

O 18 3/4"

P 2 11/16"

Q 3 ³/₁₆"

FIREPLACE DIMENSIONS

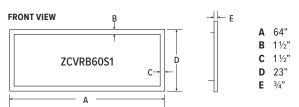
Width Height Depth 66 3/16" 39 9/16" 19 3/8"

FRAMING DIMENSIONS

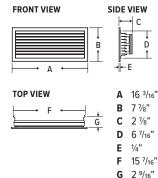
Width Height Depth 67" 39 3/4" 19 1/4"*

*dependent of finishing material used.

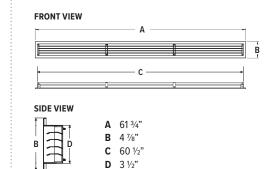
OPTIONAL WALL SURROUND



OPTIONAL SIDE GRILL - VL60EGS




OPTIONAL FRONT ENCLOSURE GRILL - VL60EG




SERENE 47 AND 60 ACCESSORY OPTIONS

LOG SETS




MQ46D 3-Piece Driftwood Set




MQRBD1 4-Piece Driftwood Set with 4 Rocks



MQRBD2 3-Piece Driftwood Set




MQRBD4 (3-Piece) MQRBD3 (5-Piece) Driftwood Set



MQRBRW 5-Piece Birch Log Set

LINERS



Fluted (ZCVRB47 Only)



Porcelain Reflective



Stacked Brick (ZCVRB60 Only)

WALL SURROUNDS



Black



Stainless

MEDIA OPTIONS



MQG5ZG Zircon Glacier Ice Glass



MQG5A Cobalt Ember Glass



MQG5B Black Ember Glass



MQG5C Bronze Ember Glass



MQG5W White Ember Glass



MQEMBER Ember Chunks




MQSTONE Decorative Stones



MQROCK2 Natural Rock Set



MQROCK3 Multi-Colored Rock Set



RBCB1 Multi-Colored Cannonballs

VENTED CHASE OPTION

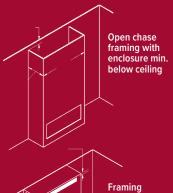
The chase of the appliance may be vented to achieve Cool Touch Walls or reduced Mantel Clearances. The following options are available to vent the chase:

- The top of the chase can be left open.
- A grill can be installed on the front of the chase.
- If the chase bumps out into the room, side grills can be installed on each side of the chase.

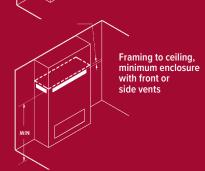
See illustrations and manual for further information.

Minimum enclosure height for a vented chase is measured from bottom of fireplace, ventilation of minimum free air opening is required. Choose between our Enclosure Grills (Front or Sides) or Custom Grill (if custom grills are used the louvers cannot slope) or adequate ventilation opening as stated in the manual. Grill or opening must meet minimum (as specified in the installation manual) of chase top/ceiling.









Framing to

ceiling with

and back

vents at front





NOTE: To vent the fireplace chase, removal of vent shields from the fireplace is required.





Marquis Fireplaces maintains a program of continuous testing, refinement and improvements of all its products. Some aspect of units shown here may be changed at any time without notice or obligation.

Certification: Certified to ANSI Z21.88-2017,CSA 2.33-2017 Vented Gas Fireplace Heaters.

Note: Components may have to be ordered separately to create a complete unit. Discuss with your local Marquis Dealer for clarification.

Canada



Look for the **EnerGuide** Gas Fireplace Energy Efficiency Rating in this brochure

Based on CSA P.4.1-15



FOR CALIFORNIA RESIDENTS ONLY:

WARNING! This product can expose you to chemicals including Carbon Monoxide, that is an externally vented by-product of fuel consumption, which is [are] known to the State of California to cause birth defects or other reproductive harm. For more information, visit www.P65Warnings.ca.gov.

Crafted entirely in Canada, each Marquis fireplace is built to the highest standards and made to last.

LIMITED LIFETIME WARRANTY



2340 Logan Avenue Winnipeg, Manitoba, CAN R2R 2V3 Phone: 204.632.1962 Fax: 204.632.1960

marquisfireplaces.net

Printed in Canada B104 - 04/2021